Please indicate how much you agree	Title 1		Key		9	- 0	> 0	9	o a	9
or disagree with the following statements about this school.	School	Strongly Agree	Don't Know / NA Disagro	ee Strongly Disagree	% Agree	HU % Agree	nHU % Agree	% Agree ES	% Agree MS	% Agree HS
This school is a supportive and inviting place for students to learn.	Not Title 1	54%		46%	100% (13)	% (0)	100% (13)	% (0)	100% (13)	% (0)
	District	46%	44%	8%	90% (969)	91% (101)	90% (868)	89% (575)	85% (125)	95% (200)
This school sets high standards for academic performance for all students.	Not Title 1	31%	62%	8%	92% (13)	% (0)	92% (13)	% (0)	92% (13)	% (0)
•	District	37%	44%	15%	81% (959)	88% (100)	80% (859)	84% (570)	74% (125)	78% (198)
This school promotes academic success for all students.	Not Title 1	31%	54%	15%	85% (13)	% (0)	85% (13)	% (0)	85% (13)	% (0)
	District	36%	47%	14%	83% (960)	84% (100)	83% (860)	83% (572)	75% (123)	89% (198)
This school emphasizes helping students academically when they need it.	Not Title 1	31%	62%	8%	92% (13)	% (0)	92% (13)	% (0)	92% (13)	% (0)
, ,	District	41%	45%	11%	86% (959)	90% (99)	86% (860)	85% (568)	81% (124)	93% (198)
This school provides adequate counseling and support services for students.	Not Title 1	25%	33% 3	8%	58% (12)	% (0)	58% (12)	% (0)	58% (12)	% (0)
	District	30%	39%	21% 10%	69% (952)	70% (99)	69% (853)	64% (570)	62% (122)	85% (196)
This school emphasizes teaching lessons in ways relevant to students.	Not Title 1	33%	58%	8%	92% (12)	% (0)	92% (12)	% (0)	92% (12)	% (0)
	District	39%	51%	7%	90% (937)	91% (97)	90% (840)	91% (558)	83% (120)	91% (192)
This school is a supportive and inviting place for staff to work.	Not Title 1	31%	69%		100% (13)	% (0)	100% (13)	% (0)	100% (13)	% (0)
	District	34%	42%	16% 8%	76% (969)	76% (101)	75% (868)	76% (574)	70% (124)	75% (200)
This school has an atmosphere of trust and mutual respect.	Not Title 1	31%	62%	8%	92% (13)	% (0)	92% (13)	% (0)	92% (13)	% (0)
	District	29%	41%	20% 10%	70% (964)	72% (100)	70% (864)	70% (572)	68% (124)	67% (200)
This school provides the materials, resources, Not T and training (professional development) needed	Not Title 1	25%	58%	17%	83% (12)	% (0)	83% (12)	% (0)	83% (12)	% (0)
to do your job effectively.	District	21%	45%	24% 9%	67% (957)	67% (98)	67% (859)	67% (568)	64% (121)	63% (197)

2016-17									Jac	KSON
Please indicate how much you agree	Title 1		Key		g,	4)	. O (1)	o	e	Q
or disagree with the following statements about this school.	School	Strongly Agree I Agree	Don't Know Disagree / NA	Strongly Disagree	% Agree	HU % Agree	nHU % Agree	% Agree ES	% Agree MS	% Agree HS
Teachers here make it clear to students that bullying is not tolerated.	Not Title 1	33%	58%	8%	92% (12)	% (0)	92% (12)	% (0)	92% (12)	% (0)
, ,	District	38%	51%	8%	89% (891)	88% (100)	89% (791)	89% (522)	86% (118)	89% (184)
If a student was bullied, he or she would tell one of the teachers or staff at school.	Not Title 1	75%		25%	75% (12)	% (0)	75% (12)	% (0)	75% (12)	% (0)
	District	18%	62%	17%	79% (888)	80% (99)	79% (789)	84% (520)	70% (118)	70% (184)
Students tell teachers when other students are being bullied.	Not Title 1	8% 67	7% 8%	17%	75% (12)	% (0)	75% (12)	% (0)	75% (12)	% (0)
3 · · · · ·	District	17%	61%	18%	77% (883)	75% (100)	78% (783)	82% (520)	71% (117)	67% (180)
If a student tells a teacher that someone is bullying her or him, the teacher will do something	Not Title 1	18%	73%	9%	91% (11)	% (0)	91% (11)	% (0)	91% (11)	% (0)
to help.	District	36%	56%		92% (885)	91% (100)	92% (785)	92% (519)	91% (117)	95% (183)
Students here try to stop bullying when they see it happening.	Not Title 1	42%	58%		42% (12)	% (0)	42% (12)	% (0)	42% (12)	% (0)
	District	13% 52%	6 2	9%	65% (883)	57% (100)	66% (783)	64% (517)	60% (118)	70% (182)
There is a lot of tension in this school between people of different cultures, races, or ethnicities.	Not Title 1		100%		0% (12)	% (0)	0% (12)	% (0)	0% (12)	% (0)
	District	16%	55%	21%	21% (882)	23% (100)	21% (782)	21% (515)	29% (117)	20% (184)
Students in this school respect each other's differences (e.g., gender, race, culture, sexual	Not Title 1	25%	75%		100% (12)	% (0)	100% (12)	% (0)	100% (12)	% (0)
orientation).	District	21%	62%	14%	83% (885)	83% (99)	83% (786)	81% (518)	79% (116)	91% (184)
Adults in this school respect differences in students (e.g., gender, race, culture, sexual	Not Title 1	42%	58%		100% (12)	% (0)	100% (12)	% (0)	100% (12)	% (0)
orientation).	District	44%	51%		95% (887)	93% (100)	95% (787)	94% (519)	95% (118)	95% (184)
Teachers show that they think it is important for students of different races and cultures at this	Not Title 1	58%	42%	6	100% (12)	% (0)	100% (12)	% (0)	100% (12)	% (0)
school to get along with each other.	District	44%	50%		94% (886)	93%	95% (786)	94% (518)	97% (117)	94% (185)

(518) (117) (185)

(886)

(100)

(786)

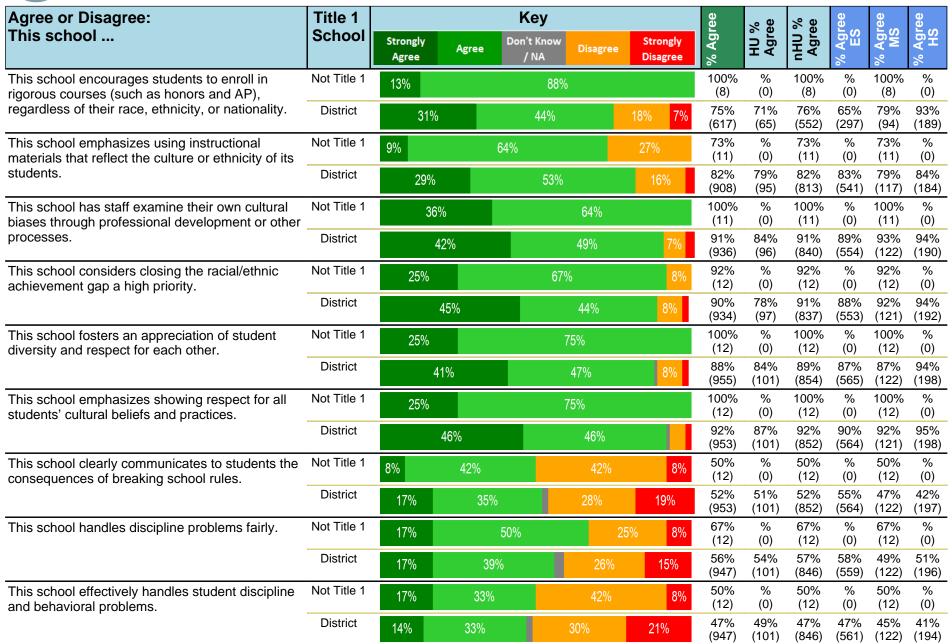
Please indicate how much you agree	Title 1		Key		90	- O	~ o	e	99	9
or disagree with the following statements about this school.	School	Strongly Agree	Don't Know Disagree	Strongly Disagree	% Agree	HU % Agree	nHU % Agree	% Agree ES	% Agre MS	% Agree HS
Students enjoy spending time together during school activities.	Not Title 1	42%	58%		100% (12)	% (0)	100% (12)	% (0)	100% (12)	% (0)
	District	34%	60%		94% (888)	95% (100)	94% (788)	95% (519)	96% (118)	94% (185)
Students enjoy collaborating on projects in class.	Not Title 1	33%	50%	8% 8%	83% (12)	% (0)	83% (12)	% (0)	83% (12)	% (0)
	District	30%	58%		87% (881)	94% (100)	87% (781)	89% (515)	87% (117)	86% (184)
Students care about one another.	Not Title 1	25%	75%		100% (12)	% (0)	100% (12)	% (0)	100% (12)	% (0)
	District	29%	63%		92% (884)	90% (100)	92% (784)	92% (518)	88% (117)	94% (185)
Students treat each other with respect.	Not Title 1	17%	67%	17%	83% (12)	% (0)	83% (12)	% (0)	83% (12)	% (0)
	District	14%	64%	18%	79% (886)	79% (101)	78% (785)	76% (519)	73% (117)	89% (184)
Students get along well with one another.	Not Title 1	17%	83%		100% (12)	% (0)	100% (12)	% (0)	100% (12)	% (0)
	District	17%	67%	13%	85% (886)	85% (101)	84% (785)	81% (519)	81% (117)	96% (184)
This school encourages students to feel responsible for how they act.	Not Title 1	50%	33%	17%	83% (12)	% (0)	83% (12)	% (0)	83% (12)	% (0)
	District	25%	51%	17% 7%	75% (884)	78% (100)	75% (784)	78% (519)	68% (117)	67% (183)
Students are often given rewards for being good.	Not Title 1	25%	67%	8%	25% (12)	% (0)	25% (12)	% (0)	25% (12)	% (0)
	District	16%	50%	24%	65% (881)	73% (101)	64% (780)	77% (515)	53% (116)	48% (183)
This school encourages students to understand how others think and feel.	Not Title 1	18%	64%	18%	82% (11)	% (0)	82% (11)	% (0)	82% (11)	% (0)
	District	28%	59%	11%	87% (839)	85% (97)	88% (742)	88% (506)	77% (106)	87% (166)
Students are taught that they can control their own behavior.	Not Title 1	27%	45%	27%	73% (11)	% (0)	73% (11)	% (0)	73% (11)	% (0)
	District	27%	56%	14%	83% (839)	85% (96)	82% (743)	86% (504)	72% (108)	75% (166)

Please indicate how much you agree	Title 1			Key			90	- 0	> 0	စ္	e e	o
or disagree with the following statements about this school.	School	Strongly Agree	Agree	Don't Know / NA	Disagree	Strongly Disagree	% Agree	HU % Agree	nHU % Agree	% Agree ES	% Agree MS	% Agree HS
This school help students solve conflicts with one another.	Not Title 1	27%		55%		18%	82% (11)		82% (11)	% (0)	82% (11)	% (0)
	District	26%		58%		14%	84% (835		85% (740)	86% (505)	80% (105)	78% (165)
This school encourages students to care about how others feel.	Not Title 1	27%		64	.%	9%	91% (11)		91% (11)	% (0)	91% (11)	% (0)
	District	30%		57'	%	11%	87% (841		86% (744)	87% (506)	80% (107)	88% (167)
Teachers go out of their way to help students.	Not Title 1	36%			55%	9%	91% (11)		91% (11)	% (0)	91% (11)	% (0)
	District	43% 52%			95% (840		95% (742)	95% (501)	94% (109)	93% (169)		
Classes challenge students.	Not Title 1	30% 70%		70%		100%		100% (10)	% (0)	100% (10)	% (0)	
	District	25%		63%		10%	88% (806		88% (712)	89% (481)	87% (107)	90% (162)
Adults at this school treat all students with respect.	Not Title 1	36%			55%	9%	91% (11)		91% (11)	% (0)	91% (11)	% (0)
	District	29%		60	1%	10%	89% (848		90% (750)	89% (506)	89% (109)	88% (172)
The school rules are fair.	Not Title 1	27%		64	·%	9%	91% (11)		91% (11)	% (0)	91% (11)	% (0)
	District	31%		56	%	9%	88% (844		88% (745)	89% (506)	85% (109)	85% (169)
Students in this school are well-behaved.	Not Title 1	18%		64%		18%	82% (11)		82% (11)	% (0)	82% (11)	% (0)
	District	15%	50)%	2	5% 10%	65% (847		64% (748)	61% (505)	65% (109)	78% (172)
The rules in the school are too strict.	Not Title 1		8	2%		18%	0%		0% (11)	% (0)	0% (11)	% (0)
	District		58%			36%	6% (842	9%	6% (744)	7% (506)	4% (108)	5% (170)
It is easy for students to get kicked out of class or get suspended.	Not Title 1		64%			36%	0%	%	0% (11)	% (0)	0% (11)	% (0)
suspenaea.	District		44%		49	%	7% (835	9%	7% (740)	8% (503)	2% (108)	7% (169)

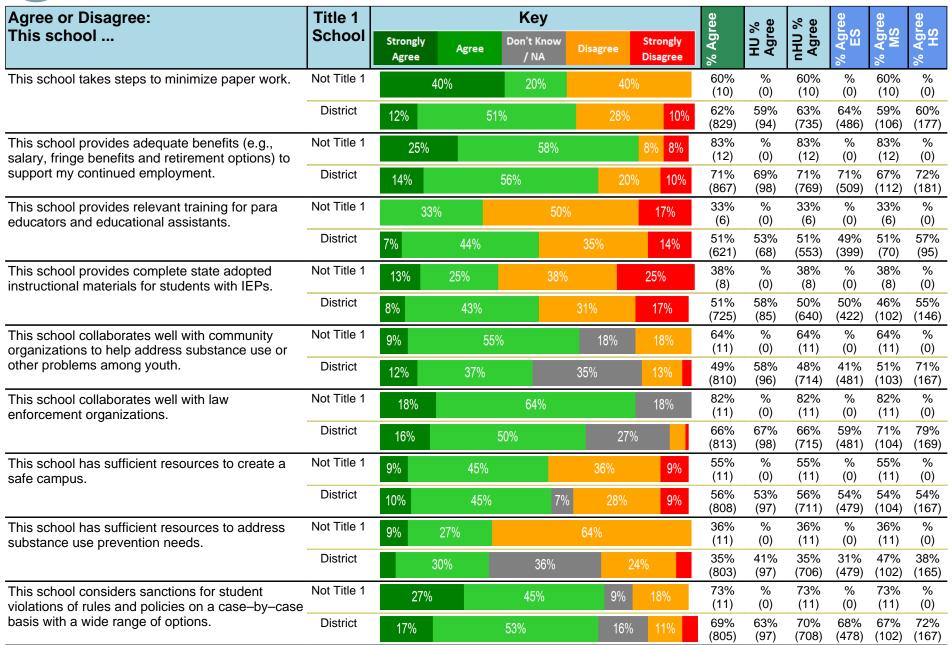
Please indicate how much you agree or disagree with the following statements about this school.	Title 1 School	Strongly Agree	Agree Don't Know / NA	Strongly Disagree	% Agree	HU % Agree	nHU % Agree	% Agree ES	% Agree MS	% Agree HS
Students get in trouble for breaking small rules.	Not Title 1		73%	27%	0% (11)	% (0)	0% (11)	% (0)	0% (11)	% (0)
	District	8%	52%	38%	10% (834)	12% (97)	10% (737)	11% (498)	8% (108)	7% (169)
Teachers are very strict here.	Not Title 1	9%	82%	9%	9% (11)	% (0)	9% (11)	% (0)	9% (11)	% (0)
	District	12%	70%	18%	12% (839)	9% (97)	13% (742)	14% (500)	13% (109)	4% (170)
Rules in this school are made clear to students.	Not Title 1	18%	73%	9%	91% (11)	% (0)	91% (11)	% (0)	91% (11)	% (0)
	District	19%	57%	18% 7%	75% (844)	82% (98)	75% (746)	82% (507)	72% (109)	52% (168)
lents understand expectations for their Not Title 1 27% 55% 18% duct.		18%	82% (11)	% (0)	82% (11)	% (0)	82% (11)	% (0)		
	District	19%	55%	19% 7%	74% (843)	77% (98)	73% (745)	78% (504)	72% (109)	59% (170)
Students know what the rules are.	Not Title 1	27%	64%	9%	91% (11)	% (0)	91% (11)	% (0)	91% (11)	% (0)
	District	21%	58%	16%	80% (847)	84% (98)	79% (749)	85% (508)	83% (109)	59% (170)
This school makes it clear how students are expected to act.	Not Title 1	27%	64%	9%	91% (11)	% (0)	91% (11)	% (0)	91% (11)	% (0)
'	District	22%	53%	19%	75% (847)	81% (98)	74% (749)	81% (508)	72% (109)	53% (169)
This school clearly communicates rules and behavioral expectations for students.	Not Title 1	27%	55%	18%	82% (11)	% (0)	82% (11)	% (0)	82% (11)	% (0)
•	District	21%	51%	21%	72% (847)	81% (98)	71% (749)	79% (509)	68% (108)	51% (171)
Students at this school follow the rules of conduct.	Not Title 1	18%	73%	9%	91% (11)	% (0)	91% (11)	% (0)	91% (11)	% (0)
	District	10%	53%	27% 10%	63% (847)	65% (98)	63% (749)	62% (507)	64% (108)	62% (171)
The school staff work in a school environment that is safe.	Not Title 1	4	15%	55%	100%	% (0)	100%	% (0)	100%	
are.	District	23%	58%	13%	80% (850)	78% (97)	81% (753)	80% (509)	78% (107)	83% (172)

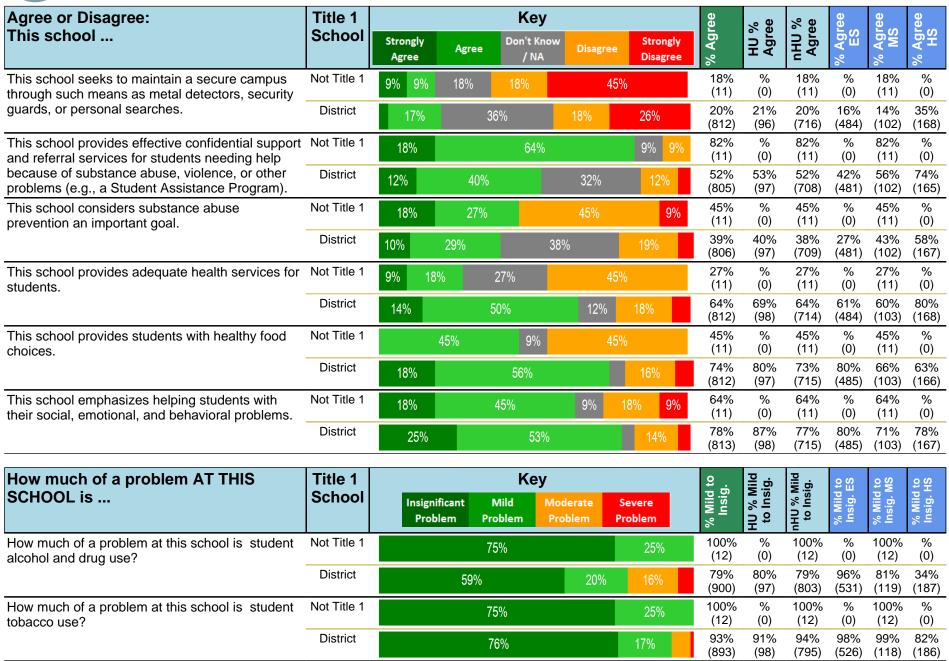
Please indicate how much you agree	Title 1		Key			ee	- 0	% es	e.	эе	ee
or disagree with the following statements about this school.	School	Strongly Agree	Agree Don't Know	Disagree	Strongly Disagree	% Agre	HU % Agree	nHU % Agree	% Agre ES	% Agre MS	% Agre HS
The school staff and administration have a shared vision.	Not Title 1		45%	36%	18%	82% (11)	% (0)	82% (11)	% (0)	82% (11)	% (0)
	District	17%	48%	25%	10%	65% (831)	71% (98)	64% (733)	66% (494)	60% (106)	60% (169)
Policies and procedures about student conduct are clearly understood by the school staff.	Not Title 1	9%	64%		27%	73% (11)	% (0)	73% (11)	% (0)	73% (11)	% (0)
	District	14%	46%	28%	12%	60% (841)	61% (98)	60% (743)	64% (504)	54% (108)	48% (171)
School administrators consistently enforce rules for student conduct.	Not Title 1	9%	36%	45%	9%	45% (11)	% (0)	45% (11)	% (0)	45% (11)	% (0)
	District	13%	39%	26%	22%	52% (831)	55% (96)	51% (735)	55% (500)	45% (106)	40% (169)

Agree or Disagree:	Title 1			Key			ee.	e %	% e	ree	ee	9
This school	School	Strongly Agree	Agree	Don't Know / NA	Disagree	Strongly Disagree	% Agı	HU % Agree	nHU % Agree	% Agr ES	% Agree MS	% Agree HS
This school provides the materials, resources, and training (professional development) needed	Not Title 1	8%	33%		58%		42% (12)	% (0)	42% (12)	% (0)	42% (12)	% (0)
to work with special education (IEP) students.	District	12%	41%		36%	10%	53% (911)	56% (93)	53% (818)	51% (541)	47% (118)	58% (183)
This school encourages opportunities for students to decide things like class activities or rules.	Not Title 1	33% 42%		25%	75% (12)	% (0)	75% (12)	% (0)	75% (12)	% (0)		
	District	23%		56%		18%	79% (907)	86% (91)	78% (816)	82% (542)	73% (119)	77% (185)
This school gives all students equal opportunity to participate in classroom discussions or activities.	Not Title 1	17%		83%	6		100% (12)	% (0)	100% (12)	% (0)	100% (12)	% (0)
	District	36%	Ď		56%		92% (926)	90% (98)	92% (828)	92% (557)	88% (118)	91% (186)
This school gives all students equal opportunity to participate in numerous extracurricular and	Not Title 1	15%		69%		15%	85% (13)	% (0)	85% (13)	% (0)	85% (13)	% (0)
enrichment activities.	District	33%		48%		13%	82% (927)	81% (95)	82% (832)	80% (554)	79% (121)	92% (192)
This school gives students opportunities to "make a difference" by helping other people, the school,	Not Title 1		73°	%		27%	73% (11)	% (0)	73% (11)	% (0)	73% (11)	% (0)
or the community (e.g., service learning).	District	26%		46%		25%	71% (908)	69% (93)	72% (815)	66% (538)	59% (118)	91% (191)

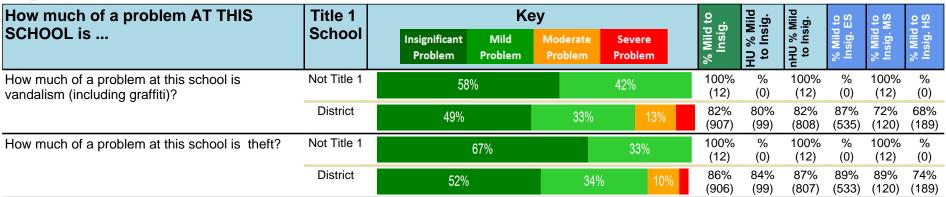


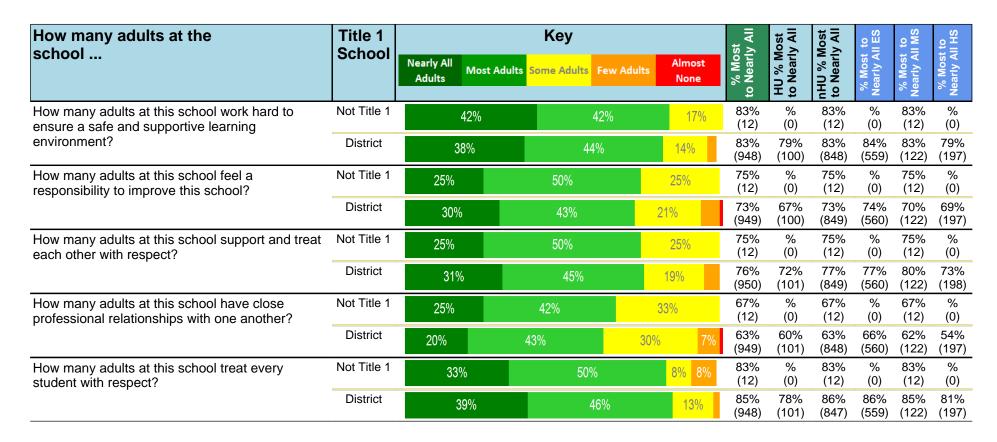
Agree or Disagree:	Title 1			Key				ee	% %	% e	ee	ee	ee
This school	School	Strongly Agree	Agree	Don't Know / NA	Disag	ree	Strongly Disagree	% Agree	HU % Agree	nHU % Agree	% Agree ES	% Agr MS	% Agre HS
This school is a safe place for students.	Not Title 1	25%		50%			25%	75% (12)	% (0)	75% (12)	% (0)	75% (12)	% (0)
	District	28%		48%		15	% 8%	76% (948)	70% (101)	77% (847)	74% (562)	69% (121)	85% (195)
This school is a safe place for staff.	Not Title 1	25%		67	' %		8%	92% (12)	% (0)	92% (12)	% (0)	92% (12)	% (0)
	District	29%		49%		14	8%	78% (948)	73% (101)	79% (847)	76% (559)	79% (122)	83% (197)
This school is welcoming to and facilitates parent involvement.	Not Title 1	33%			67%			100% (12)	% (0)	100% (12)	% (0)	100% (12)	% (0)
	District	36%			9%	86% (946)	84% (101)	86% (845)	87% (558)	83% (121)	85% (197)		
This school has clean and well–maintained facilities and property.	Not Title 1	42%	42% 50		50%		8%	92% (12)	% (0)	92% (12)	% (0)	92% (12)	% (0)
	District	21%	40	D%		25%	14%	61% (945)	63% (101)	60% (844)	63% (559)	64% (121)	51% (195)
This school promotes personnel participation in decision-making that affects school practices and	Not Title 1	25%	3:	3%		42%		58% (12)	% (0)	58% (12)	% (0)	58% (12)	% (0)
policies.	District	16%	50)%		23%	11%	66% (891)	62% (99)	67% (792)	65% (525)	65% (119)	66% (182)
This school motivates students to learn.	Not Title 1	33%			67%			100% (12)	% (0)	100% (12)	% (0)	100% (12)	% (0)
	District	26%		61%	6		10%	88% (902)	87% (100)	88% (802)	89% (533)	80% (119)	88% (186)
This school provides the supports needed for teaching culturally and linguistically diverse	Not Title 1		60%			30%	10%	60% (10)	% (0)	60% (10)	% (0)	60% (10)	% (0)
students.	District	17%		56%		24	1%	72% (878)	69% (99)	73% (779)	75% (520)	59% (113)	73% (183)
This school encourages parents to be active partners in educating their child.	Not Title 1	18%		82	2%			100% (11)	% (0)	100% (11)	% (0)	100% (11)	% (0)
,	District	27%		59%	6		12%	87% (887)	88% (96)	87% (791)	88% (528)	84% (115)	86% (182)
This school uses objective data such as surveys, attendance, and test scores in making school	Not Title 1	36%			55%		9%	91% (11)	% (0)	91% (11)	% (0)	91% (11)	% (0)
improvement decisions.	District	24%		58%			14%	82% (856)	81% (98)	82% (758)	82% (503)	75% (114)	87% (180)

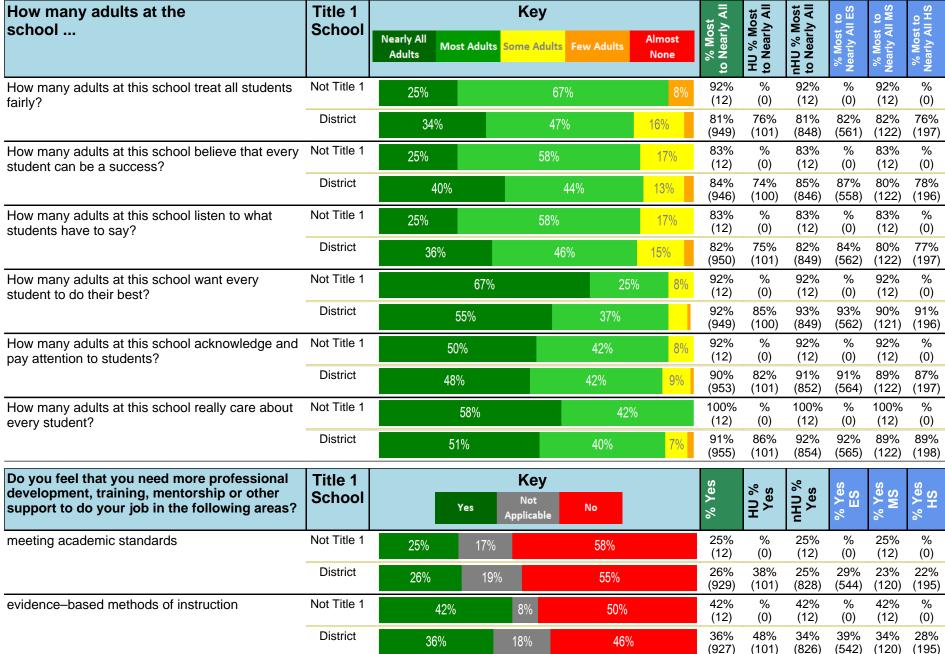




How much of a problem AT THIS	Title 1		Key		£	g.	Aild 9.	to S S	A to	t S
SCHOOL is	School	Insignificant Mi Problem Prob		evere roblem	% Mild to Insig.	HU % Mild to Insig.	nHU % Mild to Insig.	% Mild t Insig. E	% Mild t Insig. M	% Mild t Insig. H
How much of a problem at this school is harassment or bullying among students?	Not Title 1	8% 25%	58%	8%	33% (12)	% (0)	33% (12)	% (0)	33% (12)	% (0)
	District	10% 46%	33%	10%	57% (911)	57% (100)	57% (811)	56% (537)	44% (120)	63% (190)
How much of a problem at this school is physical fighting between students?	Not Title 1	17%	58%	25%	75% (12)	% (0)	75% (12)	% (0)	75% (12)	% (0)
	District	42%	36%	17%	78% (914)	76% (99)	79% (815)	73% (540)	82% (120)	87% (190)
How much of a problem at this school is disruptive student behavior?	Not Title 1	8% 50%	42	2%	58% (12)	% (0)	58% (12)	% (0)	58% (12)	% (0)
·	District	9% 35%	31%	25%	44% (915)	43% (98)	44% (817)	39% (540)	46% (119)	54% (191)
How much of a problem at this school is racial/ethnic conflict among students?	Not Title 1	33%	58%	8%	92% (12)	% (0)	92% (12)	% (0)	92% (12)	% (0)
, and the second	District	37%	44%	14%	81% (908)	80% (98)	82% (810)	82% (534)	75% (120)	84% (189)
How much of a problem at this school is student depression or other mental health problems?	Not Title 1	8% 33%	42%	17%	42% (12)	% (0)	42% (12)	% (0)	42% (12)	% (0)
	District	15% 33%	32%	20%	48% (913)	59% (99)	47% (814)	60% (538)	43% (120)	23% (191)
How much of a problem at this school is lack of respect of staff by students	Not Title 1	33%	42%	25%	75% (12)	% (0)	75% (12)	% (0)	75% (12)	% (0)
,	District	28%	35% 21%	16%	63% (915)	61% (99)	64% (816)	61% (538)	60% (120)	68% (192)
How much of a problem at this school is cutting classes or being truant?	Not Title 1	33%	67%		100% (12)	% (0)	100% (12)	% (0)	100% (12)	% (0)
	District	43%	26% 19	9% 12%	69% (908)	71% (98)	68% (810)	85% (532)	71% (120)	24% (192)
How much of a problem at this school is gang-related activity?	Not Title 1		100%		100% (12)	% (0)	100% (12)	% (0)	100% (12)	% (0)
	District	82	2%	14%	96% (900)	97% (99)	96% (801)	98% (527)	100% (120)	92% (189)
How much of a problem at this school is weapons possession?	Not Title 1		92%	8%	100%	% (0)	100%	% (0)	100%	% (0)
F	District		87%	12%	98% (897)	98% (99)	98% (798)	99% (525)	99% (120)	97% (188)



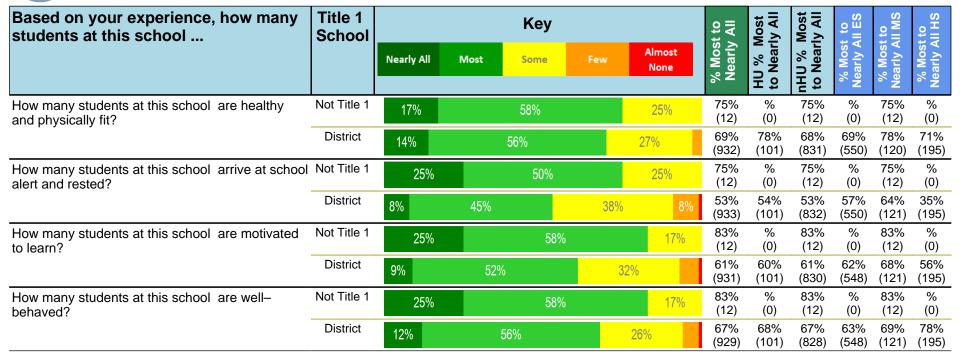






Do you feel that you need more professional development, training, mentorship or other support to do your job in the following areas?	Title 1 School	Ol Yes Not No Applicable						nHU % Yes		% Yes MS	% Yes HS
positive behavioral support and classroom management	Not Title 1	42%	8%		50%	42% (12)	% (0)	42% (12)	% (0)	42% (12)	% (0)
	District	41%	11%		47%	41% (927)	43% (100)	41% (827)	44% (545)	39% (119)	39% (193)
working with diverse racial, ethnic, or cultural groups	Not Title 1	33%	8%	589	%	33% (12)	% (0)	33% (12)	% (0)	33% (12)	% (0)
	District	43%	7%		49%	43% (929)	46% (100)	43% (829)	43% (545)	43% (119)	45% (195)
culturally relevant pedagogy for the school's student population	Not Title 1	50%	8%		42%	50% (12)	% (0)	50% (12)	% (0)	50% (12)	% (0)
	District	46%	46% 11%		43%	46% (927)	56% (100)	44% (827)	46% (543)	48% (120)	45% (195)
serving English language learners (ESL)	Not Title 1	58%		8%	33%	58% (12)	% (0)	58% (12)	% (0)	58% (12)	% (0)
	District	47%	13%		40%	47% (925)	56% (99)	46% (826)	46% (541)	44% (119)	53% (195)
closing the achievement gap	Not Title 1	33%	8%	589	%	33% (12)	% (0)	33% (12)	% (0)	33% (12)	% (0)
	District	45%	13%		42%	45% (926)	56% (101)	43% (825)	46% (543)	44% (118)	43% (195)
serving special education (IEP) students	Not Title 1	58%		8%	33%	58% (12)	% (0)	58% (12)	% (0)	58% (12)	% (0)
	District	59%		11%	30%	59% (924)	71% (97)	58% (827)	62% (542)	54% (118)	57% (194)
meeting the social, emotional, and developmental needs of youth (e.g., growth mindset)	Not Title 1	50%	8%		42%	50% (12)	% (0)	50% (12)	% (0)	50% (12)	% (0)
	District	60%		8%	31%	60% (923)	68% (100)	60% (823)	62% (540)	57% (120)	60% (193)
creating a positive school climate	Not Title 1	le 1 33% 8%	589	%	33% (12)	% (0)	33% (12)	% (0)	33% (12)	% (0)	
	District	50%			44%	50% (923)	63% (98)	49% (825)	50% (540)	51% (119)	55% (195)

To what extent does the school	Title 1 School		l	Key			Some A Lot	Some	Some Lot	e to A ES	e to A MS	e to A HS
		A Lot	Some	Not Mu	ch	Not At All	% So to A	HU % Some to A Lot	nHU % to A	% Some Lot I	% Some to Lot MS	% Some to Lot HS
foster youth development, resilience, or asset promotion?	Not Title 1		70%			30%	70% (10)	% (0)	70% (10)	% (0)	70% (10)	% (0)
	District	19%	5	5%		18% 8%	74% (797)	82% (95)	73% (702)	72% (475)	68% (101)	80% (164)
provide nutritional instruction?	Not Title 1	30%		50%		20%	30% (10)	% (0)	30% (10)	% (0)	30% (10)	% (0)
	District		52%		,	29% 8%	63% (804)	64% (95)	62% (709)	60% (482)	48% (102)	80% (162)
provide opportunities for physical education and activity?	Not Title 1		70%			30%	100% (10)	% (0)	100% (10)	% (0)	100% (10)	% (0)
•	District	45%		4	47%	7%	92% (809)	92% (97)	92% (712)	92% (484)	96% (103)	96% (164)
provide alcohol or drug use prevention instruction?	Not Title 1	50%			50)%	50% (10)	% (0)	50% (10)	% (0)	50% (10)	% (0)
	District	39%		35%		22%	43% (791)	51% (96)	42% (695)	29% (469)	44% (103)	83% (163)
provide tobacco use prevention instruction?	Not Title 1	40%		50	%	10%	40% (10)	% (0)	40% (10)	% (0)	40% (10)	% (0)
	District	37%		36%		23%	41% (787)	45% (96)	40% (691)	27% (468)	41% (103)	79% (161)
provide conflict resolution or behavior management instruction?	Not Title 1	30%			60%		40% (10)	% (0)	40% (10)	% (0)	40% (10)	% (0)
Ç	District	25%		50%		20%	75% (804)	78% (95)	75% (709)	79% (480)	58% (103)	72% (163)
provide character education?	Not Title 1	30%		50%		20%	80% (10)	% (0)	80% (10)	% (0)	80% (10)	% (0)
	District	23%	4	7%		21% 9%	70% (802)	67% (96)	70% (706)	75% (478)	53% (103)	60% (163)
provide harassment or bullying prevention?	Not Title 1	20%		70%		10%	90% (10)	% (0)	90% (10)	% (0)	90% (10)	% (0)
	District	22%		53%		20%	75% (798)	72% (96)	75% (702)	76% (477)	64% (103)	78% (162)
provide services for students with disabilities or other special needs?	Not Title 1	30%		70'	%		100% (10)	% (0)	100% (10)	% (0)	100% (10)	% (0)
•	District	41%		48	%	9%	89% (803)	92% (96)	89% (707)	87% (479)	89% (103)	93% (163)



Staff Demographics *Group totals may be less or more than survey total as staff can select multiple answers or choose to not answer

				Race	/ Ethnicity*				Year	s in Sc	hool			Years	s in Pos	ition	
Total Surveys	School Type	Asian	Black	Latino	Native American	Pacific Islander	White	<1	1-2	3 - 5	6 - 10	> 10	Yrs <1	Yrs 1-2	Yrs 3-5	Yrs 6-10	Yrs >10
15	Not Title 1	1	0	0	0	0	7	2	1	2	2	8	0	1	0	1	13
1176	District	24	32	60	20	5	635	163	219	278	185	253	63	129	196	213	493

			Sex	cuality /	Sexual (Orientati	Gender*						
School Type	Hetero	Gay	Lesbian	Queer	Bi/Pan	Other	Questioning	Declined	Female	Male	Transgender	Fluid/Non-binary	Other
Not Title 1	7	0	0	0	0	0	0	1	5	3	0	0	0
District	569	20	27	19	32	3	2	92	553	182	4	9	7

		Staff Position												
School Type	Teacher <gr 5<="" th=""><th></th><th></th><th>Admin</th><th>Nurse/ Health Aide</th><th>Couselor / Psychologist</th><th></th><th>Paraprof/ Assistant/ Aide</th><th>Other Certified</th><th>Other Classified</th><th>Other Service</th><th>Other Role</th></gr>			Admin	Nurse/ Health Aide	Couselor / Psychologist		Paraprof/ Assistant/ Aide	Other Certified	Other Classified	Other Service	Other Role		
Not Title 1	0	9	1	1	0	1	0	1	0	2	0	0		
District	257	363	80	48	0	59	2	82	76	138	6	56		

	Pro	vides se	rvices to	student	s in the	se prograr	Works in an Immersion Program							
School Type	Migrant	Indian Ed	Sp Ed	ELL	TAG	None of these	Other	Chinese	Japanese	Russian	Spanish	Vietnamese	Other	
Not Title 1	2	4	13	12	11	2	0							
District	117	212	758	624	624	193	55	27	9	13	67	5	6	

Notes:

This report has five question types with "Agree or Disagree" questions broken out into two separate tables. In the first and second tables, the "% Agree" columns combine "Strongly Agree" and "Agree" responses. In the third table, the "% Mild to Insignificant" column combines "Mild Problem" and "Insignificant Problem" responses. In the fourth table, the "% Most to Nearly All" column combines "Most Adults" and "Nearly All Adults". In the fifth table, the "% Yes" column shows the percentage of respondents that responded "Yes". And, in the sixth table, the "% Some to a Lot" column combines "A Lot" and "Some".

Historically underserved (HU) includes staff who select any of the following races/ethnicities/ancestry: Black, Latino/Hispanic, Native American, or Pacific Islander. Not HU (nHU) includes staff who select any other race/ethnicities/ancestry.

Percentages are found by dividing the number of respondents who answered a particular way by the total number of respondents. Number of respondents can be found within parentheses.